





OFFICES AT BRUSSELS AIRPORT

The PassPort @ Brussels Airport ...and everything becomes so much more accessible.

Our PassPort offices at Brussels Airport

offer you a stunning place to work, with world-class architecture and next-generation technology in a location that's accessible to everyone. Your office will never be so well-connected. You'll be literally sitting on top of 18 500 parking spaces, over 1 113 bus movements and 54 direct train connections with 212 daily trains - the heart of Brussels is at your feet. Having your office at the airport also means easy access to 294 hotel rooms and 84 places to eat, drink and shop. The PassPort offices deliver business more speed and responsiveness than anywhere else in Brussels, allowing companies like KPMG, Deloitte - and perhaps you - to be as productive, creative and amazing as you can be.





THE ULTIMATE ALL-IN-ONE PassPort.

Sitting on a transport network envied by offices over the world.

We know how important it is to be well-connected. Our 50 000 customers have taught us how important it is to keep on top of things, in a world where the last mile counts.

So why not be on top of the biggest transport interchange in Brussels?

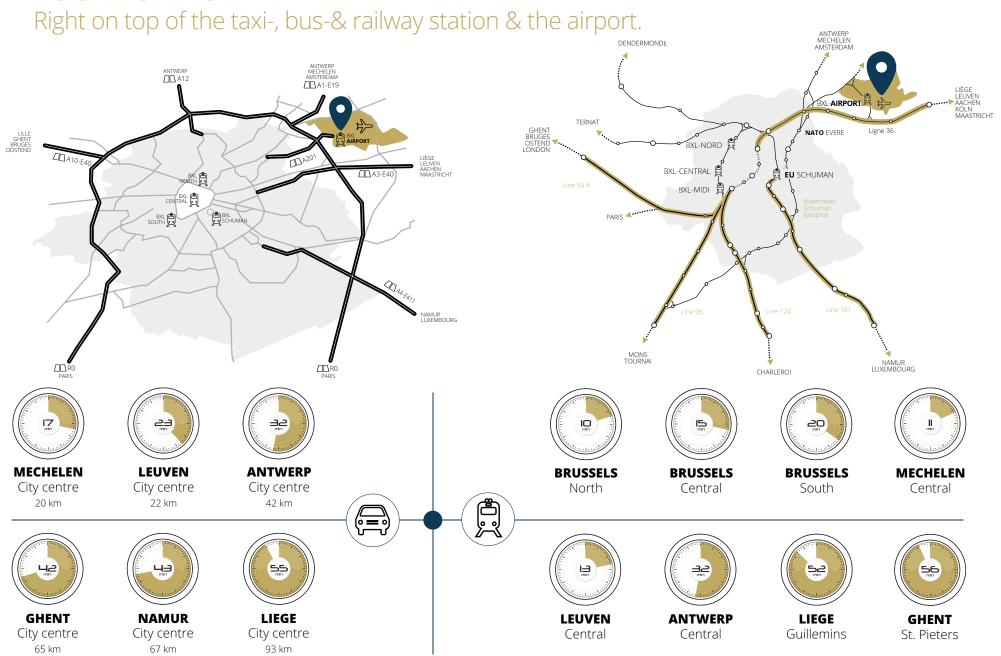
Our all-in-one workplace cuts down your wasted time by making things more convenient. With easy access to retail service and transport connections, location alone gives our PassPort offices an edge.

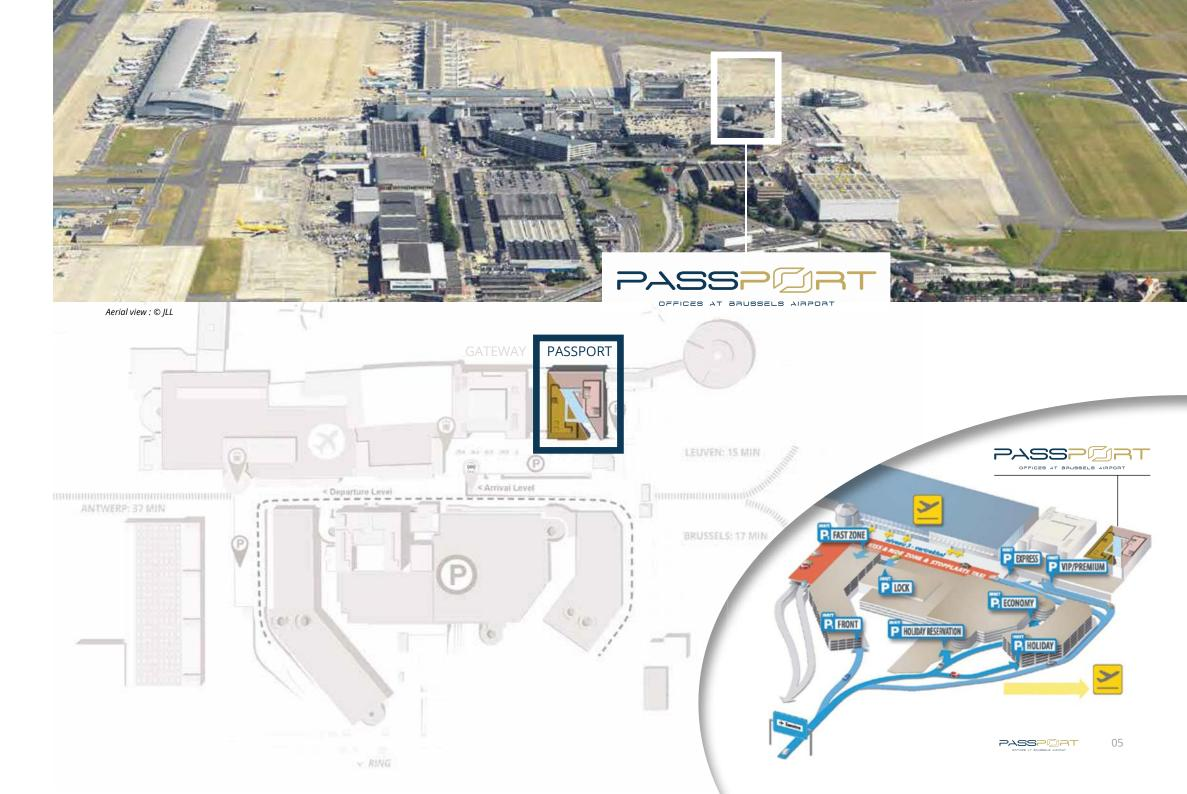
KPMG and Deloitte have already planted their flag, but we're welcoming one more business with open arms. Do you want to relocate to the most well-connected office space in Brussels? We're looking forward to seeing more of you at The PassPort.

Christophe JACOBS General Manager CODIC Belgium



LOCALISATION

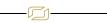






If you're driving to your office in Brussels, you're bound to find your place in one of the 18 500 parking spaces on site. Or, if you're going to use public transport, we couldn't be better connected with over a thousand buses and 200 trains that drop off every single day.

And with an underground passageway connecting the office to the interchange - you'll never have to carry an umbrella again.





18 500 parking spaces 212 trains daily



54 direct train connections


133 busses daily




300 rental cars onsite

6 car rental agencies















Passport – the perfect fit

"We were enthused by Passport from day one. Its innovative design and unique accessibility make it extraordinary. These unique features fit perfectly well with KPMG's aim to create an innovative and stimulating working environment for its extraordinary people who make a difference to our clients because they serve them passionately with deep insight and innovative approaches. Passport will also literally facilitate the global reach for our clients and contacts."

Finding inspiration in our new home

As an innovative service provider, Passport will help us create a work environment that stimulates our people and gives them the flexibility and freedom to give the best of themselves and unlock their full potential. This makes them extraordinary.

Delivering real results

By creating a new office design, Passport makes interaction between the different functions and disciplines of our firm even more natural. This allows us to focus on a holistic approach to find solutions for our clients, examining all of the angles of their issues. Delivering real results to our clients is our passion.

Exploring new ground

Located at Brussels Airport, Passport will be accessible in a unique way by virtually all means of transportation, not only for our Belgian clients and contacts but also for our international visitors. When their plane lands at Brussels Airport, we are there to greet them on arrival. Being more accessible for our clients, near and far, is part of our commitment to our clients.

Bringing our Purpose to life

What does all of this mean? It means we can focus on the heart of our business: people. Our new home is a reflection of the culture and values of KPMG that bring out the best in our people. Inspiration, working together, expertise, accessibility, innovation: it is all there to bring to life our Purpose of inspiring confidence and empowering change for our clients, our people and the communities in which we live and work.

Patrick Simons CEO KPMG Belgium

GENERAL DESCRIPTION Make the most of your space

The PassPort puts uncompromising performance and potential right under your office chair. We value efficiency and so our office building eats less square meters than any other - yet its capabilities will drive your business forwards.

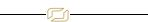
The PassPort is designed as a highly flexible office building developing \pm 28 000 sqm of GLA over 8 levels of office space – of which 13 223 sqm can be reserved for you – and 4 levels of multi-use with 361 parking areas.

The PassPort offers very efficient floors of \pm 1 655 sqm which can be easily divided into 2 independent areas located around a green and light bathed community atrium.

Sustainability was at the core of the project since its inception. We are engaged in a BREEAM Excellent certification along with an E-coefficient < 55.

Next-generation technical features with a minimum 2.7 m free height and cooling/heating ceiling technology.

The PassPort is led by the most successful and experienced developer Codic, and designed by architect firm Jaspers – Eyers Architects.



Airports are like cities. Thousands of people commute, work, shop here daily. We feel privileged to participate in the reflections about the future of Brussels Airport. The PassPort building is at the forefront in connecting innovative workplaces to airport terminals.

At the same time the world of work is changing at a fast pace...

The way in which people communicate and exchange ideas is rapidly changing. In an age where tools are available which enable all of us to communicate faster and exchange information at amazing speed, we believe we should make authentic places for interaction.

The PassPort is such a place. We did cut the volume of the building along a diagonal line – visually linking the landside - and airside parts of the airport. In doing so we opened up the center of the building to create a peaceful haven in the hectic airport environment. In this space we located areas to dine, to meet, to connect and to relax.

The two wings of the building provide prime workspace. People will work in a unique location, with vistas on all of the airport's activities. Planes arrive, leave and are being serviced just at the other side of the office window.

As Architects we are proud to participate in the design of the PassPort building, in the service of a prime development company such as Codic, for prestigious companies such as KPMG.

John Eyers Architect

OFFICE **OPEN SPACE**_Total 97 p.






OFFICE OPEN LAUNCH SPACE_Total 84 p.







THE PASSPORT

...you can do so much more ...with so much less.

		Wing A	Wing B
Floor	Туре	m²	KPMG
10	Offices	1 655	KPMG
	(incl. terrace)		
9	Offices	1 655	KPMG
8	Offices	1 655	KPMG
7	Offices	1 655	KPMG
6	Offices	1 655	KPMG
5	Offices	1 655	KPMG
4	Offices	1 655	KPMG
3	Offices	1 158	KPMG
2	Offices	480	KPMG
TOTAL	27 478	13 223*	12 202*
2 till -1	Restaurant	1 477	
2 till -1	Parkings	201 pkg	160 pkg
2 till -1	Archives	417	334
-1	Bicycle pkg	73 b	
-1	Fitness	314	

^{*} Non-common areas





TECHNICAL DESCRIPTION

Make the most of your space

We believe that over the last 45 years, our clients and their employees have shaped our development. At the heart of The PassPort lies our strong connection with great people, alongside the most advanced technology and ingenious architecture.

With positive work ethic and efficiency comes beauty, too. The PassPort boasts a stunningly bright natural stone with antireflective acoustic double glazing, standing out beautifully to 60 000 airport visitors every day.

HVAC

cold-ceiling air-conditioning system & clean air input

RAISED FLOOR

12 cm heightened computer subfloor (min. 9 cm free height)

CEILING & LIGHTING

acoustic micro-perforated metallic ceiling panels & incorporated low luminance lighting with light dimming technology

CARPET

heavy commercial use antistatic carpet tiles, with sound absorption

TOILETS & KITCHENETTES

separate toilets (m&f) & kitchenettes on each ½ floor

FAÇADE

Natural Stone

FREE HEIGHT

2,70 m

MODULATION

90 cm/180 cm

WINDOWS

full height high luminosity transmission double & acoustic glazing

ACCESS & SAFETY

fully sprinklered, on-site security, badge & video control, fire detection system

ELEVATORS

6 passengers, 2 goods lifts, 2 parking lifts

ASBEST

asbest free certificate









